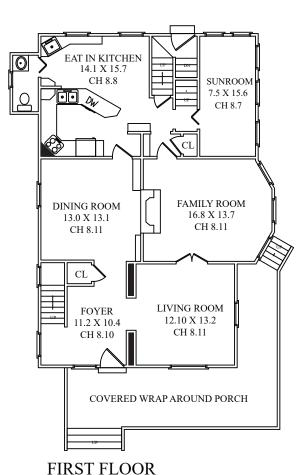
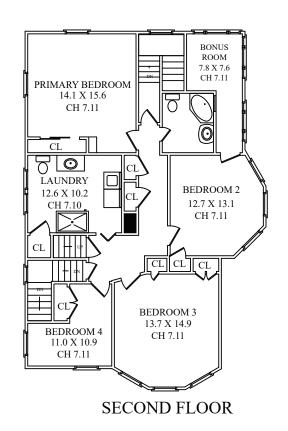
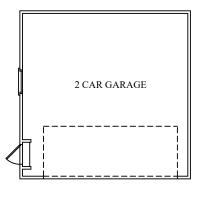
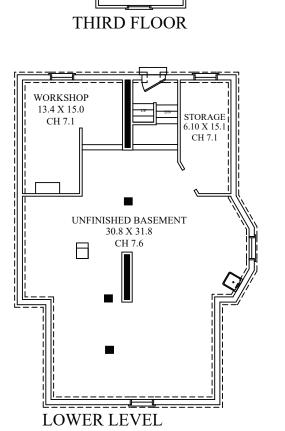
THE FLOOR PLAN 702 E Broad Street Westfield, New Jersey









OFFICE

12.3 X 15.6

CH 8.1

CUBBY

STORAGE

9.4 X 10.4

CH 6.5

CUBBY

CEDAR

CL CL

BEDROOM 5

11.0 X 10.8

CH 7.10

NOT TO SCALE - This floor plan is provided for illustration purposes only. Room positions and dimensions are approximate and should be independently measured for accuracy