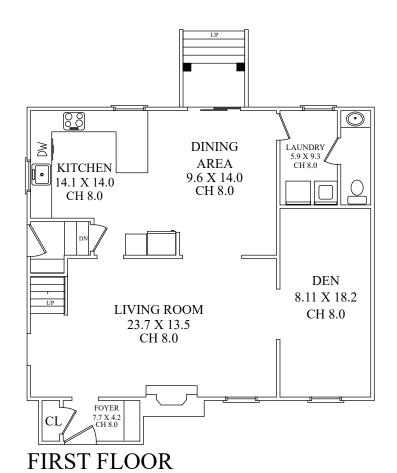
THE FLOOR PLAN

5 Street Lawrence Avenue Maplewood, New Jersey



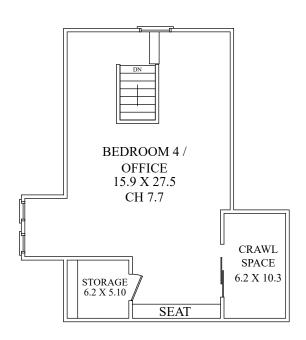
CL
BEDROOM 3
12.6 X 10.6
CH 8.1

PRIMARY
BEDROOM
13.6 X 13.5
CH 8.1

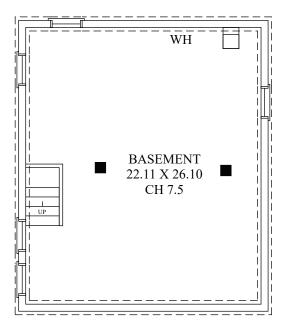
WIC

WIC

SECOND FLOOR



THIRD FLOOR



LOWER LEVEL